


## **ED SQUARE+**



### **FEATURES:**

- Architectural luminaire with direct or direct-indirect distribution.
- Light source: LED board (5.5"/11"/22"/24").
- Diffused illumination is provided by high efficiency frosted opal lens.
- Suitable for surface, suspended and recessed installations.
- Extruded aluminum body comes with black or white finish.
- Also available with custom color options.
- LED Strips are rated for 60,000hrs. L80 with +90 CRI.
- Has a proven record in office, commercial and retail installations.
- Custom modifications are available.
- ED luminaires are certified to CSA and UL Standards.

#### reinventlight SPECIFICATION: SOURCE DRIVER MOUNTING LENS FINISH CCT OPTIONS RADIANCE VOLTAGE **ED SQUARE+** Enter the order code into the boxes above. **RADIANCE** SIZE SOURCE **VOLTAGE DRIVER** DD - Direct (100%Down) 120V 2x2 Feet 25WLED ST - Standard (Non-Dimming) ID - Indirect (100%Up)\*\* 3x3 Feet 50WLED 277V DL - 0-10V Dimming (1%) 75WLED\* UD - Uneven (70%Down/30%Up)\*\* 347V\* DA - DALI 4x4 Feet \* Available for 3 & 4 Feet. IL - Inner Lit (100% Inward) \* \*Not available for all configurations. OL - Outer Lit (100%Outward) \*Specify required size. \* Please specify dimming method. \*Light Distribution. \*\*Suspended Configuration only **LENS FINISH CCT MOUNTING OPTIONS** S4-Suspension 4Feet OP - Opal BK - Black ■ No Options\* 30K/90CRI - 3000Kelvin WH - White S6-Suspension 6Feet DS-Daylight Sensor 35K/90CRI - 3500Kelvin CF - Custom RAL# S Feet\* DC - Dual Circuit\*\* 40K/90CRI - 4000Kelvin WM - Wall Mount ☐ TW - Tunable White\*\* OS - Occupancy Sensor (2700K-6500K) SF - Surface Mount DOS - Daylight & Occupancy Sensor \*Other options are available. \*\*Available with Dali controls. RT - Recessed Trimless \*\*Down /Up Control separately \*Please specify required Length.

#### **LUMEN OUTPUT:**

Watts	30K	35K	40K
25W	2610 lm	2650 lm	2690 lm
50W	5150 lm	5250 lm	5380 lm
75W	7720 lm	7875 lm	8030 lm













905-830-0339 / 1-800-667-9281



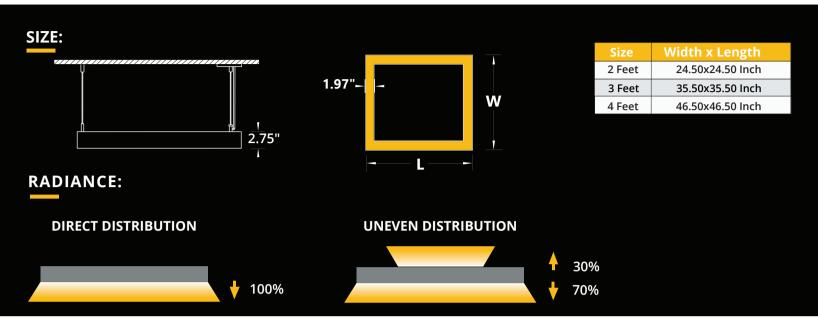
info@edisonlighting.ca



www.edisonlighting.ca

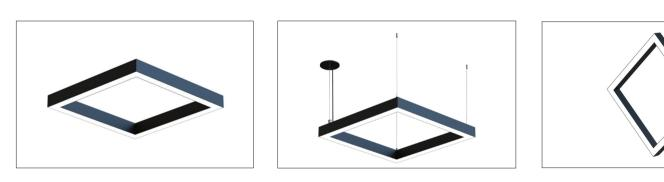


# **ED SQUARE+**

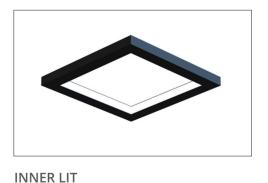



#### **MOUNTING:**

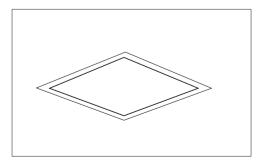
**SURFACE MOUNT** 











OUTER LIT RECESSED TRIMLESS